

# YOUR TABLETOP WILL REACH NEW HEIGHTS

Manual height adjustable system allows you to easily adjust the tabletop for the perfect working height for people sitting or standing by using a handle.

An economic way of providing instant height adjustment, but requiring more effort than the FlexiElectric.

Corner solutions make it possible to have the hob, sink and preparation area adjustable all together.

The Flexi systems are ideal for private homes, schools, training kitchens, nursing homes, homes for elderly people and for people with disabilities.



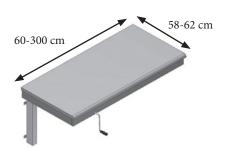
## FLEXIMANUAL/FLEXICORNER

Max. load: Height Length: Colour: 150 kg evenly distributed 65-95 cm 60-300 cm RAI 9010

#### FlexiManual – standard frame for worktop

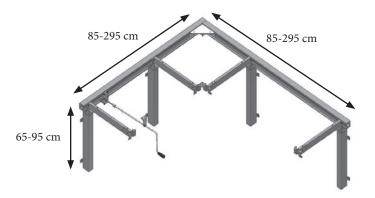


#### FlexiManual – including worktop and fascia

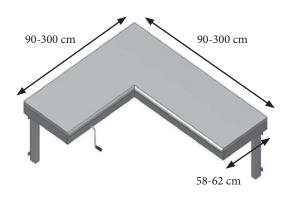


MODELS/ITEM	30-65060/	30-65105/	30-65155/	30-65205/	30-65255/
	30-65100	30-65150	30-65200	30-65250	30-65300
LENGTH OF WORKTOP	60-100 cm	105-150 cm	155-200 cm	205-250 cm	255-300 cm

#### FlexiManual Corner – standard frame for worktop



### FlexiManual Corner – including worktop and fascia



#### **ACCESSORIES**

Support arms for worktop, depth 34-72 cm 30-67619 – 30-67624





Sink A-400, incl. insulation plate 30-45007 – 40x34x14.5 cm 30-45008 – 40x34x10 cm





Fitting for concealment pannels 30-67760

#### Tips:

- In general the frame is 5 cm shorter than the tabletop.
- We recommend fascia height for 6-8 cm under the tabletop in order to hide the tabletop support arms.
- You can easily dismount the handle.

ROPOX A/S  $\cdot$  RINGSTEDGADE 221  $\cdot$  4700 NÆSTVED, DENMARK PHONE: +45 5575 0500  $\cdot$  INFO@ROPOX.DK  $\cdot$  WWW.ROPOX.COM

